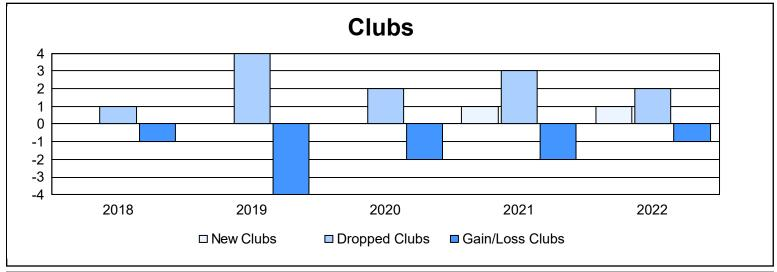
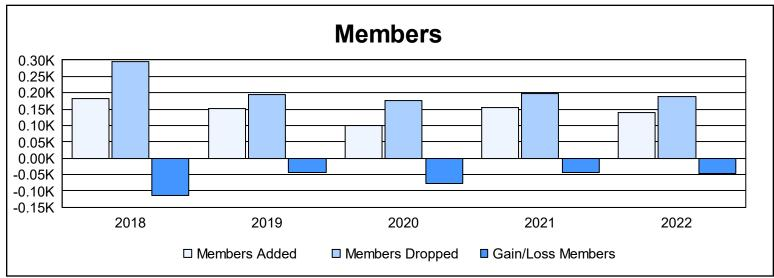
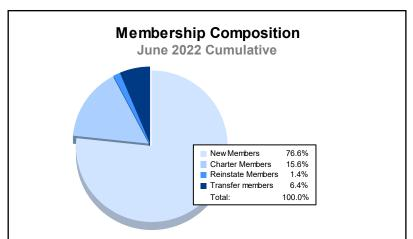
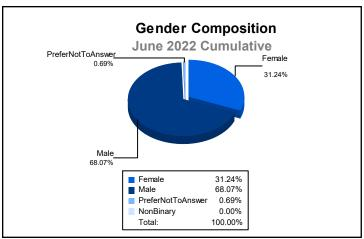
District 13 OH6 As of June 2022 Cumulative

Year	New Clubs	Dropped Clubs	Gain/ Loss Clubs	New Members	Charter Members	Reinstate Members	Transfer Members	Total Member Added	Total Members Dropped	Gain/ Loss Members
2017-2018	0	1	-1	148	7	7	19	181	296	-115
2018-2019	0	4	-4	128	0	13	11	152	195	-43
2019-2020	0	2	-2	88	0	7	5	100	176	-76
2020-2021	1	3	-2	115	29	4	6	154	197	-43
2021-2022	1	2	-1	108	22	2	9	141	188	-47
Average	0	2	-2	117	12	7	10	146	210	-65









MBR0065 Page 2 of 2 8/10/2022 3:06:34PM